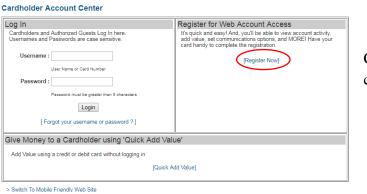


Instructions for Setting Up Online Access to ConnectCard

Access the campus card website at https://dccc.campuscardcenter.com/ch/login.html



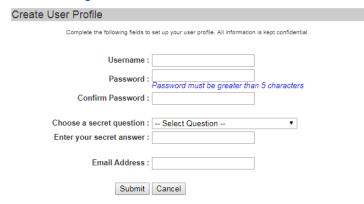
Click [Register Now] to create an account

• Enter your seven digit Employee/Student ID number (include any beginning 0s), for example 0123456



 Create a username and password. Please keep this information so that you may log in to check your Flex account balance and/or add Flex funds to your account in the future.
Enter information listed on registration page.

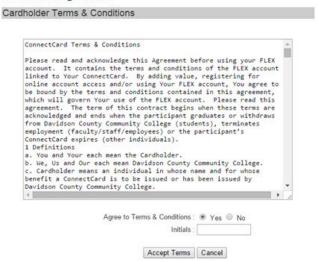
Cardholder Registration



 Review the Cardholder Terms and Conditions. To continue,

select Yes, enter your initials, and click "Accept Terms".

Cardholder Registration



You should then see a message that you have successfully registered.

Registration & Card Activation Successful

Congratulations

You have successfully registered for online account access, and have activated your card. You now have access to many useful features designed to maximize your experience.

Login Now